# Biotinylated Human Peptide Ready HLA-A\*03:01&B2M Monomer Protein



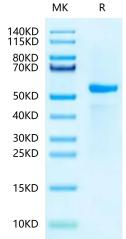


Description	
Source	Recombinant Biotinylated Human Peptide Ready HLA-A*03:01&B2M Monomer Protein is expressed from HEK293 with His tag and Avi tag at the C-Terminus.
	It contains Gly25-Thr305(HLA-A*03:01) and Ile21-Met119(B2M).
Accession	NP_002107.3(HLA-A*03:01)&P61769(B2M)
Molecular Weight	The protein has a predicted MW of 48.40 kDa. Due to glycosylation, the protein migrates to 50-60 kDa based on Tris-Bis PAGE result.
Endotoxin	Less than 1EU per μg by the LAL method.
Purity	> 95% as determined by Tris-Bis PAGE
	> 95% as determined by HPLC
Formulation and Storage	
Formulation	Lyophilized from 0.22 µm filtered solution in PBS (pH 7.4). Normally 8% trehalose is added as protectant before lyophilization.
Reconstitution	Centrifuge the tube before opening. Reconstituting to a concentration more than 100 µg/ml is recommended. Dissolve the lyophilized protein in distilled water.
Storage	-20 to -80°C for 12 months as supplied from date of receipt80°C for 3-6 months after reconstitution.2-8°C for 2-7 days after reconstitution.Recommend to aliquot the protein into smaller quantities for optimal storage. Please minimize freeze-thaw cycles.
Background	

Peptide Ready HLA-A\*03:01&B2M Monomer is absent from peptide, namely peptide-receptive MHC. It can be loaded with antigenic peptides matching HLA-A\*03:01. Peptide ready MHC molecules comprising human HLA alleles and B2M, which can be readily tetramerized and loaded with peptides of choice in a high-throughput manner.

### **Assay Data**

### Tris-Bis PAGE



SEC-HPLC

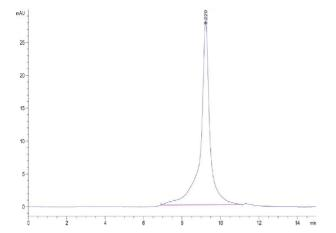
Biotinylated Human Peptide Ready HLA-A\*03:01&B2M Monomer on Tris-Bis PAGE under reduced condition. The purity is greater than 95%.

# Biotinylated Human Peptide Ready HLA-A\*03:01&B2M Monomer Protein

Cat. No. MHC-HM44RB



# **Assay Data**



The purity of Biotinylated Human Peptide Ready HLA-A\*03:01&B2M Monomer is greater than 95% as determined by SEC-HPLC.

# Biotinylated Human Peptide Ready HLA-A\*03:01&B2M Monomer Protein

Cat. No. MHC-HM44RB

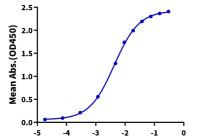


### **Assay Data**

#### **ELISA Data**

#### Biotinylated Human Peptide Ready HLA-A\*03:01&B2M Monomer, His Tag ELISA

0.1μg Biotinylated Human Peptide Ready HLA-A\*03:01&B2M Monomer, His Tag Per Well



Log Anti-HLA class I (W6/32) Antibody, hFc Tag Conc.(μg/ml)

Immobilized Biotinylated Human Peptide Ready HLA-A\*03:01&B2M Monomer, His Tag at 1 $\mu$ g/ml (100 $\mu$ l/well) on the streptavidin precoated plate(5 $\mu$ g/ml). Dose response curve for Anti-HLA class I (W6/32) Antibody, hFc Tag with the EC50 of 4.2ng/ml determined by ELISA.